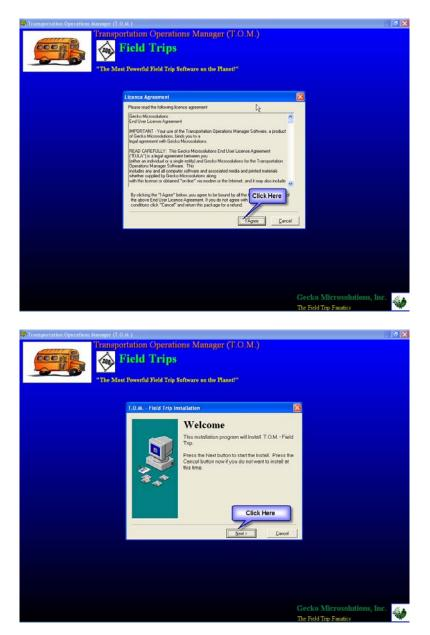
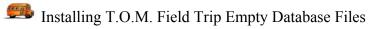
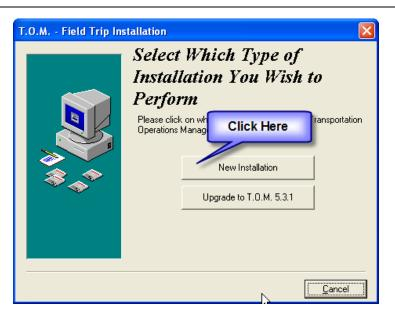
## Installing T.O.M. Field Trip Empty Database Files

After downloading and unzipping the T.O.M. Field Trip Setup program, launch the setup program by double clicking on it in Windows Explorer. After doing this you first need to install the T.O.M. Field Trip database files before installing the T.O.M. Software. The following screen shots will walk you through the process of installing the T.O.M. Field Trip Database Files.







| T.O.M Field Trip Ir | istallation  |
|---------------------|--|
|                     | What Version of T.O.M.<br>Software To Install  |
|                     | Please click on the version of Transportation<br>Operations Manager (T.O.M.) you wish to install:<br>Stand Alone |
|                     | Network - Workstation  |
|                     | Network - New Database   |
|                     | [  |





